

PBIS WELCOME





Welcome to the start of another wonderful year at Bucyrus Elementary! In this handbook there is information critical to creating a positive school environment. Please take the time to review the information carefully. As you read, if there is anything you would like clarification on or have questions about feel free to call or email the staff here at BES. In this family handbook,

there is information critical to creating a positive school environment. Please take the time to review the information carefully. As you read, if there is anything you would like clarification on or havequestions about feel free to call or email the school staff.

We are excited to share with you our school-wide behavior system. PBIS (Positive Behavioral Interventions & Support) is a framework to promote and maximize academic achievement and behavioral competence. It is a school-wide strategy for helping all students achieve important social and learning goals. We know that when good behavior and good teaching come together, our students will excel in their learning. Bucyrus Elementary School is proud to be a part of this exciting initiative.

As part of the PBIS framework, we have established clear rules for the behaviors we expect in all areas of our school. These expectations are explained in our Behavior Matrix, which you will find later in this document. We explicitly teach these expectations to the students and reteach throughout the school year. Our staff verbally acknowledge students' appropriate behaviors by giving them a Bucyrus Buck or a point in our digital rewards system. Students can use Bucyrus Bucks/points for prizes at the school store.

The expectations for all student behaviors are clear throughout our classrooms, playground, cafeteria, bathrooms, hallways, busses, etc. Our expectations provide a school environment where more time is spent instructing and less time spent disciplining. When continued discipline issues arise, teachers make parent and/or administrator contact. If your child has an instance of behavioral difficulty, we ask that you please discuss the behavior concern with your child. We have consistent consequences and positive reinforcement for all students. By teaching the expected behaviors in a positive way, we provide a common language for everyone in our school, including students, teachers, and staff.

We believe that by helping students practice good behavior, we build a school community where all students can learn. Please note that this is still a relatively new process for students, teachers, and staff so we ask for your patience. As with anything new we will have some hiccups along the way. We will review the effectiveness of this plan each month, and in doing so, there may be some aspects that we will need to change, remove, add, etc. This is an ongoing process for several years to come. We appreciate your help, patience, and understanding! Thank you again for your continued support!

POSITIVE BEHAVIOR INTERVENTION & SUPPORTS

What is PBIS?

PBIS stands for Positive Behavior Intervention and Supports. It is system of measures to prevent poor student behaviors, leading to better support of student's academic and emotional success. PBIS provides a clear system of expectations for all behaviors. Through PBIS, we will work together to create and maintain a productive and safe environment for our students. Through positive recognition and continually teaching expectations, students will experience academic and social growth.

What are the benefits of PBIS?

Through implementing PBIS, we will increase student academic performance, increase safety, decrease problem behavior, and establish a positive school climate.

Why PBIS?

PBIS methods are research-based and have been proven to significantly reduce problem behaviors in schools. One of the key components is a focus on prevention. Students are taught clearly defined behavioral expectations for all aspects of the school environment. They are provided with predictable responses to their behavior, both positive and corrective.



PARENT ROLE IN PBIS

Importance of Family Engagement

Research has consistently linked family engagement (or parental involvement) with positive academic outcomes, reductions in delinquent behaviors, and overall increase of self-esteem and self-worth.

Your help with PBIS is very important and your support sends an important message to your child that we are working together as a team to help him/her be successful in school. We understand that your home environment may have different expectations, but in order to support your child's success in school we ask that you support our school's expectations in the following ways:

- Please spend time reviewing the Bucyrus Elementary Behavior Matrix expectations with your student. This is found on the next page.
- 2. Please remind your student of the expectations each day before he/she leaves for school.
 - Be Respectful
 - Be Responsible
 - Be Safe and Healthy
 - Be Kind
- 3. Our system is consistent and predictable, so if your child has earned a consequence, please support the decision and do all you can to have your child take responsibility for his/her actions. Your child will be told the reason for the consequence and he/she should be able to tell you what occurred. If you have any questions regarding the situation, please call the classroom teacher first.
- 4. When your child gets home from school, talk with him or her about the day and ask if his or her behavior was acknowledged with a Bucyrus Buck/Point or other privilege. Ask what your child did to earn a Bucyrus Buck/Point. Please offer your child extra praise and reinforcement for these behaviors.
- 5. If your child did not meet the school expectations that day, use the matrix (below) as a tool to go over and reinforce specific expected behaviors.
- 6. You might try to use the same language at home. There is a HOME Matrix and Parent/Family Matrix included on the next few pages.

As a parent, what do I need to know about working on my child's behavior?

Below, is a list of 10 simple behavior tips for parents.

- 1. Set the stage for success, reward the effort and/or follow through with consequences at home.
- 2. Give clear, specific directions
- 3. Stay calm, use a calm voice Nagging gets you nowhere!
- 4. Set reasonable limits
- 5. Be CONSISTENT! Yes means YES and No means NO
- 6. Set the example Actions speak louder than words
- 7. Proactively anticipate situations
- 8. Have patience A little goes a long way
- 9. Do not give in easily, and focus on the bigger picture do not trade convenience with the long-term benefit.
- 10. Provide your students opportunities to "earn" privileges at home. Establish an "if-then" system that will help promote self-control by supporting your child in learning how to delay gratification and/or control impulses.



BEHAVIOR MATRIX EXPECTATIONS




Bucyrus Elementary School Behavior Matrix

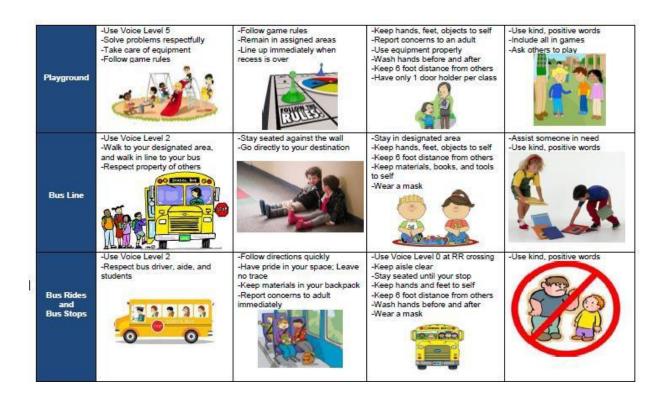
REDMEN LEADERS ARE:



Respectful Responsible Safe & Healthy Kind -Follow directions quickly -Use crosswalk and sidewalk -Use Voice level 2 -Use kind, positive words -Arrive at school between 8:25 & -Use appropriate language -Follow directions quickly -Say things like "Good morning", "Goodbye", "Have a good day", -Walk at all times 8:40am -Walk bike, scooters, skateboards -Respect yourself, classmates, -Unpack backpacks and get your while at school or "See you tomorrow" to breakfast -Keep hands, feet, objects to self staff, and space students and staff -Keep 6 foot distance from others -Take temperature before arriving -Leave school at dismissal Arrival -Use cell phones and personal devices after 3:25 dismissal -Wear a mask -Use Voice Level 0, but wave to -Use Voice Level 0 -Do your business Keep water and soap in sink Report problems to the staff -Wash hands thoroughly for at -Respect the privacy of others -Have pride in your space; Leave -Get back to class as possible least 20 seconds no trace (i.e. Flush toilet, Put -Walk at all times paper towels in the trash can) -Limit people to 2 at time in restroom -Limit people to 1 at a time at sink Restrooms -Wear a mask -Use Voice Level 0 while walking -Stay to the right -Face forward in line -Assist someone in need -Use Voice Level 1 if working with -Go directly to your destination -Walk on the right hand side -Take a pass to the clinic if you -Keep hands, feet, objects to self another classwork in hallway -Walk single file -Wear a mask -Keep 6 foot distance from others -Respect the things others have in cubbies or lockers Hallway and Transitions







PARENT & FAMILY BEHAVIOR MATRIX



Bucyrus Elementary Family Behavior Matrix

BES Parents and Families are:



	Respectful	Responsible	Safe & Healthy	Kind
Attire	Make sure that my child is wearing respectful and tasteful clothing	Make certain my child's clothing is clean every day Remind my child to remove outwear while at school (hoods, hats, etc.)	Ensure my child wears safe and weather appropriate clothing every day Remind my child to wear a mask while at school and around others	Ensure that my child's clothing does not contain any language or graphics tha others would find offensive
Arrival/ Dismissal	Be polite and courteous to all individuals I encounter	Follow school policies to have my child enter the building independentlyFollow all traffic patterns	Make certain my child is at school prior to the start of the school day and is picked up on timeMake certain my child signs in if he or she arrives late	Understand the school staff is focused on their duties and set up an appropriate time to reach out to teachers
Homework	Contact my child's teacher respectfully when help is neededRespect that homework helps reinforce the academic concepts learned in school	Be sure my child completes assigned homework.	Create a home environment for student learning	Help my child to complete homework as needed. Be involved in my child's learning
School Partnerships	Treat and talk with all individuals I encounter with respect	Attend Parent Conferences, Open Houses, and School Events	Understand that Bucyrus is a place of learning and use appropriate manners and social distancing when dealing with all individuals I encounter at the school	Support the efforts and initiatives of our school Speak in a positive way about Bucyrus Schools to help my child understand excellence is expected
Student Guidance	—Support school staff in helping students develop a sense of respect for authority	—Support school staff when my child has had a behavioral issue and earned a consequence —Teach my child to take responsibility for their actions and learn from their mistakes	Teach and practice good health habits regarding good hygiene and social distancingHelp my child develop peaceful methods of resolving conflictBe sure my child does not bring disruptive or harmful objects to school	Teach my child to treat all people equally

HOME BEHAVIOR MATRIX



HOME Behavior Matrix

Can Be a Leader at Home:


	H Helping Out= Responsibility	O Owning Your Behavior= Respectfulness	M Making Manners Count= Kindness	E Extending Safety to Home
Getting Up in the Morning	-Make your bed	-Get ready for the day without being told	-Ask if you can help clean up after breakfast	-Make sure your room is tidy and safe
Homework Time	-Complete your homework on time	- Put your supplies away when finished without complaining	-Ask for help respectfully	-Stay seated when doing your homework
Clean-Up Time	-Do your chores	-Have a good attitude about cleaning up	-Ask politely for help	-Always walk when cleaning up





REWARDS & CELEBRATIONS

At BES, we believe in rewarding good behaviors and respectful attitudes. After appropriate behaviors have been defined and taught, students need to be acknowledged for exhibiting appropriate behaviors on a regular basis. Staff at Bucyrus Elementary School can recognize and reward students for meeting the behavior expectations by awarding Bucyrus Bucks or Digital Points.



Bucyrus Bucks/Points will be awarded to students whenever staff members notice a student demonstrating positive behaviors in any area of the school. Students who are observed following the BES behavior matrix expectations can earn Bucyrus Bucks/Points. Any staff member may award anystudent at any grade level a Bucyrus Buck.

Students may choose from several different ways to use their Bucyrus Bucks/Points. No matter how students choose to use their Bucyrus Bucks, students should track their Bucyrus Bucks/Points so that there is a record of how many each student has received.

Individual Rewards

Students can use Bucyrus Bucks/Points as cash to redeem rewards and purchase an item in the lunchroom store on a designated day each week. There will be a variety of items available for various amounts of Bucyrus Bucks/Points.

Class Rewards

At the teacher's discretion, the student may use Bucyrus Bucks/Points toward a whole class reward. **School Wide Rewards**

Periodically throughout the year, there will be school-wide celebrations. Students who have demonstrated specific behavioral and attendance criteria will be eligible to participate in the school wide celebrations. Notice that attendance is figured into the rewards process. Making sure your children attend schoolevery day is important to their development as a whole person.

CORRECTIONS & CONSEQUENCES

When students take a misstep, the school staff will provide them with corrections. There is a consistent and prescribed process that staff follow to allow them to determine the steps neededto help students improve their behavior. One of these steps will include documenting behavioral issues through referral forms. Additionally, consequences may result from behavioral difficulties. At BES, we use natural and logical consequences.

1. Natural consequences are the inevitable result of a child's own actions. For example, despite Dad's urging him to put on his coat, Tommy goes outside when it's cold without wearing a coat. The natural result is that Tommy gets cold. This result is a consequence of a choice Tommymade. In this example, natural consequences are:

The responsibility of the child — Tommy decided not to wear his coat.

2. Logical consequences happen as a result of a child's action but are imposed by the adult in charge. For example, 5-year-old Sandy rides her bike into the street after she was told not to. The logical consequence for Sandy's mother to impose on Sandy is to take her bike away for the rest of the morning. Logical consequences are most useful when a child's action could result in harm to the child. It is important to make sure that logical consequences are reasonable and related to the problem.

Natural and logical consequences result from choices children make about their behavior. In effect, they choose the consequence they experience. Sometimes the consequence which naturally or logically follows the child's behavior is unpleasant. By allowing children to experience the pleasant or unpleasant consequence of their behavior, adults help children learn what happens because of the behavior choices they made. Using consequences can be an effective discipline tool with children three years old and older.

If your child earns a consequence, it is important that you support the school staff in this consequence and that you discuss with your child how to be sure that this behavior doesn't happen again. By discussing what happened with your child and analyzing what other optionsmay have been better choices, you help your child learn to make wise decisions.

Sometimes, when your child makes a behavioral mistake, he or she may be asked to fill out a "Think Sheet". A Think Sheet allows the child to write or draw what mistake he or she made and then write or draw what would have been a better choice. This helps our students learn fromtheir mistakes and gives them tools to make different decisions in the future.

On the next page is an example Think Sheet. You may wish to use a tool such as this at home to aid you in helping your child improve his or her behavior.



Name		Date	
Oops I was not being: Safe kespect! Teacher Comments:		IDI SDGGT	
Student Response (Student Sad Choice What happened?	nt can draw a picture, teach	her write what student dictates) Happy Choice What is a better choice fo	
Did you already apologize?		oo you still have to apologi	
Student Signature	Teacher/Buddy Teach	ner Signature	Date